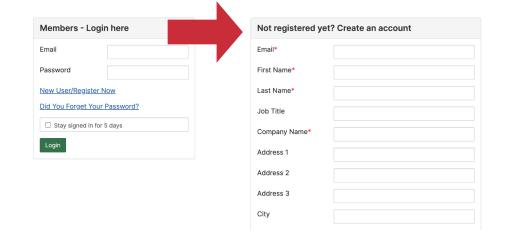
FarmResponse® Registration Instructions

Login or Register

1. Create an account **here** by filling out the form on the page



Agribate Network

2. After you fill out the form click "Create Account"



	Length must be between 8 - 30 characters Must contain at least 1 capital letter(s) Must contain at least 1 numeric character(s) (0-9) Must contain at least 1 special character(s) (~!@#\$%^&*()_+{}:"<>?)
	Password*
	Confirm Password*
	□ Remember Password?
(Create Account
	* Indicates that the field is required

FarmResponse® Registration Instructions

3. Your account will need to be approved by one of AgriSafe's team members. Accounts are approved during business days 8 AM - 4 PM Central Time. If you create an account after 4 PM it will be approved the next business day.

Approval Pending

Your account is waiting to be approved. Please contact us if you need immediate assistance. Thanks for your patience!

4. You will be notified via email when your account is approved. Once you receive that email please proceed to step 5.



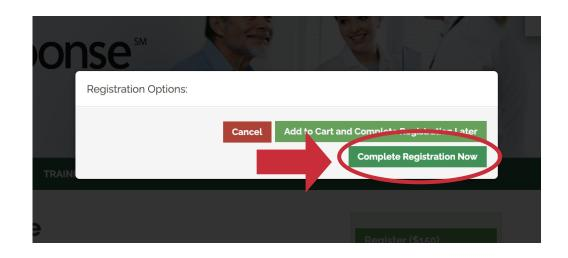
5. Once you have created your account go **here** to register for the FarmResponse course. (Make sure your name appears in the upper right hand corner, if you do not see your name hit the login button.)



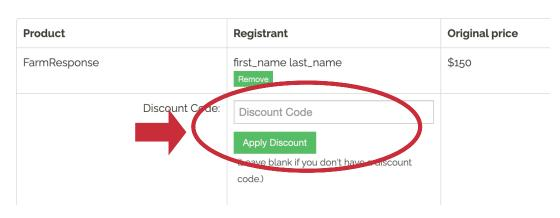
cation Speaker(s) Program Sponsors Reviews

on course developed by national experts from the AgriStress Response Network. full range of competencies necessary to provide appropriate mental healthcare for nowledge is critical for a healthcare professional to effectively care for a farmer's

7. Click "Complete Registration Now"



Your cart

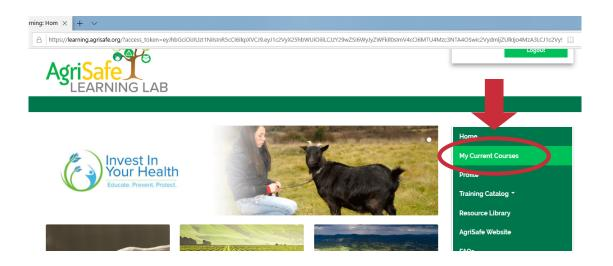


8. If you received a discount code enter it in in the "Discount Code" space, and then click "Apply Discount."

9. Scroll down and fill in the requested information. After completing the form scroll to the bottom of the form and hit "Place my order"



Accessing the course after registration:



Now that you are registered, to access the course all you need to do is login to the AgriSafe Learning Lab and go to the "My Current Courses" button on the Learning Lab homepage

Once you are on the "My Current Courses" page all you need to do is click on the title of the training you want to access.



affecting agricultural producers, workers, and their families for hotline, emergency, primary care, acute care, and behavioral

If you have any questions or technical issues please submit a help ticket here.

healthcare professionals.